

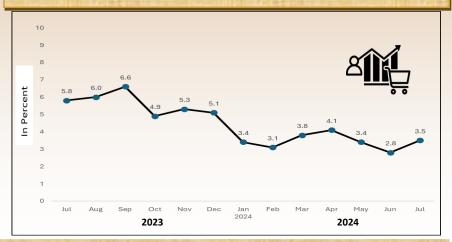
## AGUSAN DEL SUR'S STATISTICAL INDICATOR



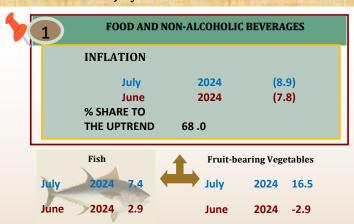
Date of Issue: August 12, 2024 Infographics Series: 24R16003 –05

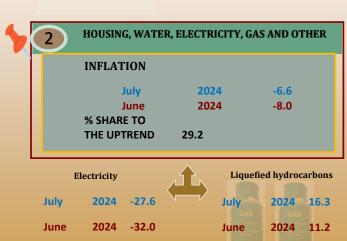
## Summary Inflation Report Consumer Price Index in Agusan del Sur (2018=100): July 2024

Headline Inflation Rates for All Income Households in Agusan del Sur,
All Items
In Percent (2018=100)



Major Contributor of Acceleration of the July 2024 Inflation





Inflation Rate (IR) Rate of change in the average price level as measured by the CPI between two periods



Year-on-year change of average CPI for July 2024 vs. 2023



signifies a 27.2 percent increase in the average retail prices of commodities compared to a base year (2018=100)

## **PURCHASING POWER OF PESO (PPP)**



shows how much the peso in the base period is worth in the current period

"One peso in 2018 is worth 79 centavos in July 2024"



