

2022 COMMUNITY-BASED MONITORING SYSTEM (CBMS)

Highlights for the Municipality of Las Nieves, Agusan del Norte

Reference date: as of 01 July 2022

27, 607 6,159 4

TOTAL POPULATION RESPONDING HOUSEHOLDS

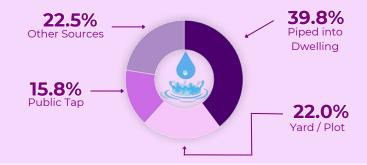
AVERAGE HOUSEHOLD SIZE

HOUSEHOLD FOOD SECURITY

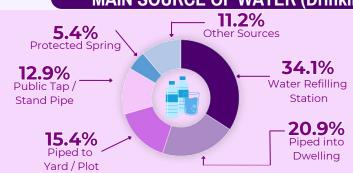
57.0% 13.2% 9.6% 1.6%

Worried not have enough food to eat Hungry but did not eat not eat for a whole day

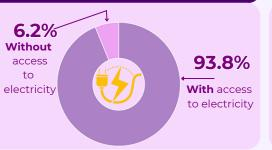
MAIN SOURCE OF WATER (General Use)



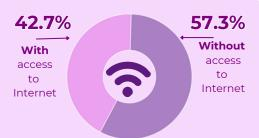
MAIN SOURCE OF WATER (Drinking)

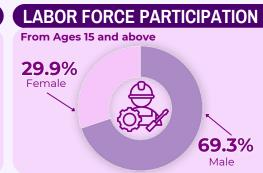


ACCESS TO ELECTRICITY



ACCESS TO INTERNET





SAFETY

93.5% of the residents indicated that they feel SAFE walking alone within their own communities at night, while 5.0% felt SOMEWHAT UNSAFE.

DISASTER PREPAREDNESS

of the household respondents answered **"YES"** when asked if they know any contact number or hotlines in case of emergency

1 in 10

2 in 10

of the household respondents answered **"YES"** when asked if they discuss with their household members how to prepare for disasters

SENIOR CITIZENS

3.52% of households have senior citizens who are leaving alone which needed assistance and provision of better life programs

Source: 2022 Community-Based Monitoring System (CBMS), Philippine Statistics Authority and Local Government Unit of Las Nieves Note: Details may not add up due to rounding







