



SPECIAL RELEASE

Parental Marital and Non-Marital Status of Registered Live Births in Caraga: 2022

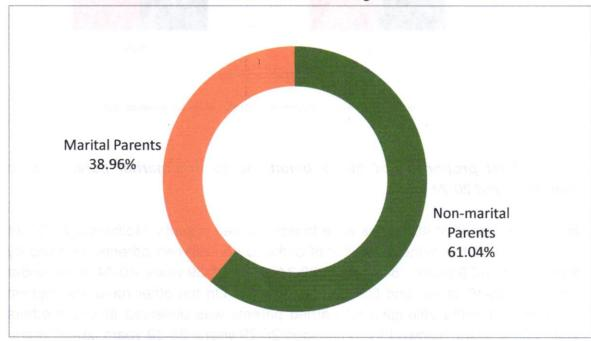
Date of Release: 26 March 2024

Reference No. 2024-001

Over fifty percent of registered births in Caraga are born to parents with nonmarital status

Figure 1 shows that 61.04 percent or more than half of the total registered births in Caraga in 2022 were born out of wedlock and only 38.96% of births were attributed to married parents. The total number of registered live births for 2022 reached 39,986.

Figure 1. Percent Distribution of Registered Births by Parental Marital and Non-Marital Status, Caraga: 2022



Source: Philippine Statistics Authority, Vital Statistics Division, Registered Live Births 2022 released on January 05, 2024

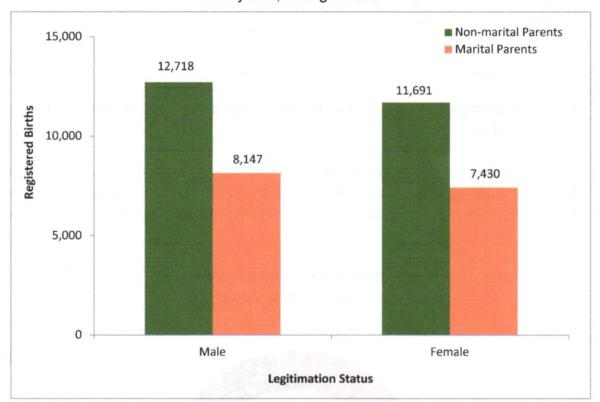




Five in 10 of the registered births belonging to non-marital parents are male

For both males and females, the number of births to non-marital parents (12,718) for males and 11,691 for females) is higher than the number of births to marital parents (8,147 for males and 7,430 for females).

Figure 2. Number of Registered Births by Parental Marital and Non-Marital Status and by Sex, Caraga: 2022

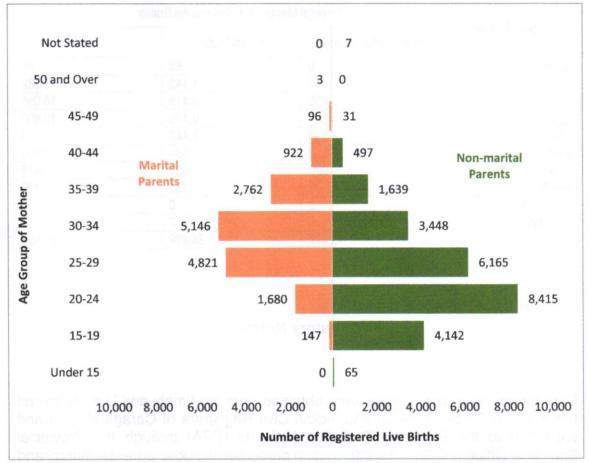


Source: Philippine Statistics Authority, Vital Statistics Division, Registered Live Births 2022 released on January 05, 2024

The highest proportion of births belonging to non-marital parents is to mothers aged 20-24 years

In 2022, a total of 24,409 births were to non-married parents. Mothers aged 20-24 years recorded the highest number of births to non-married parents, followed by those aged 25-29 years, 15-19 years, 30-34 years, 35-39 years, 40-44 years, under 15 years, 45-49 years, and 50 years and above. On the other hand, the highest proportion of births belonging to married parents was observed among mothers aged 30-34 years, followed by those aged 25-29 years, 35-39 years, 20-24 years, 40-44 years, 15-19 years, 45-49 years, and 50 years and above.

Figure 3. Number of Registered Live Births by Parental Marital and Non-Marital Status and by Age Group and Usual Residence of Mother, Caraga: 2022



Source: Philippine Statistics Authority, Vital Statistics Division, Registered Live Births 2022 released on January 05, 2024

STATISTICAL TABLES

Table 1. Number of Registered Births by Parental Marital and Non-Marital Status and by Sex, Caraga: 2022

Sex	Parental Marital and Non-marital Status		
	Non-marital Parents	Marital Status	Total
Male	12,718	8,147	20,865
Female	11,691	7,430	19,121
Total	24,409	15,577	39,986

Table 2: Number of Registered Live Births by Parental Marital and Non-Marital Status and by Age Group and Usual Residence of Mother, Caraga: 2022

Age of Mother	Parental Marital and Non-marital Status			
	Non-marital Parents	Marital Status	Total	
Under 15	0	65	65	
15-19	147	4,142	4,289	
20-24	1,680	8,415	10,095	
25-29	4,821	6,165	10,986	
30-34	5,146	3,448	8,594	
35-39	2,762	1,639	4,401	
40-44	922	497	1,419	
45-49	96	31	127	
50 and Over	3	0	3	
Not Stated	0	7	7	
Total	15,577	24,409	39,986	

Explanatory Notes

Data presented in this release were obtained from the timely and late registered births at the Office of the City/Municipal Civil Registrars of Caraga Region and submitted to the Philippine Statistics Authority (PSA) through the Provincial Statistical Office (PSOs). The information presented includes parental marital and non-marital status of the births that occurred in Caraga from January to December 2022 based on data files received by the PSA-Vital Statistics Division from the PSOs and processed as of 31 July 2023.

Approved by:

ROSALINDA C. APURA, D.M.

Regional Director

Philippine Statistics Authority - RSSO XIII

Tel. No.: (085) 225-5219/ Telefax No.: (085) 815-4935

Email add: rssocaraga@psa.gov.ph